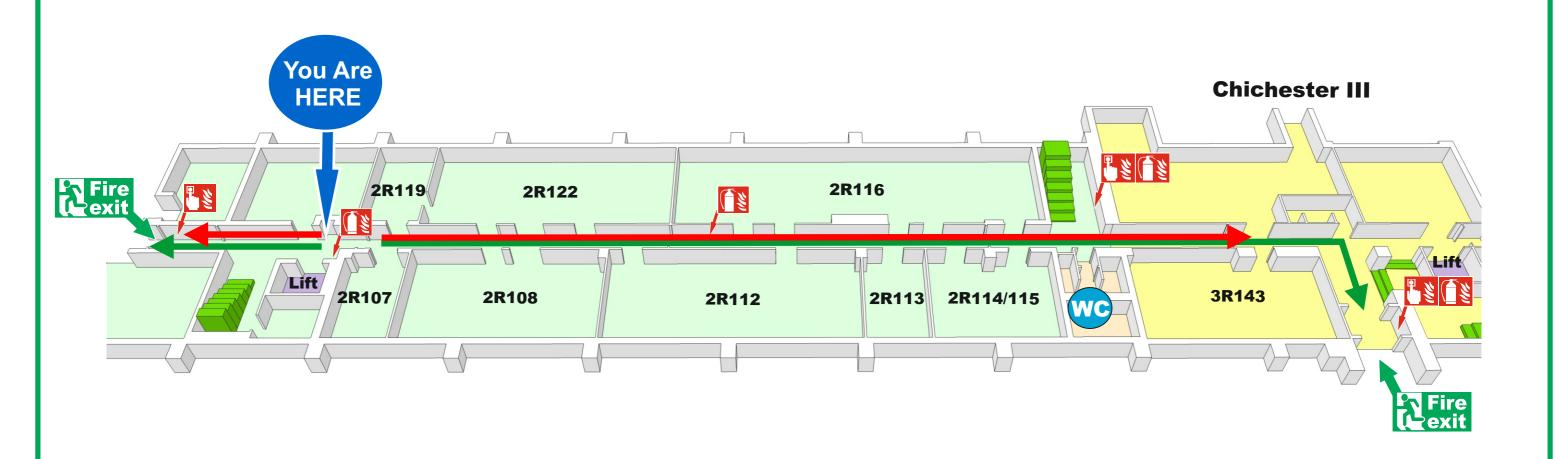
# Fire Evacuation Plan

#### **Chichester II Level 1**





### **Welcome to our Department**

Please take a moment to familiarise yourself with the exit routes and fire procedures should you need to evacuate quickly. If the alarm does sound, leave the building by the nearest exit.

WC

Refuge

**Fire Call Point** 

**Fire Extinguisher** 

**Main Evacuation Routes** 

**Evacuation Route for Disabled People** 



Toilets



Disabled Toilets - located in Chichester III, Level 3



# Fire Evacuation Plan

#### **Chichester II Level 2**

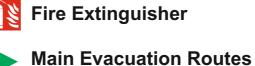




### **Welcome to our Department**

Please take a moment to familiarise yourself with the exit routes and fire procedures should you need to evacuate quickly. If the alarm does sound, leave the building by the nearest exit.











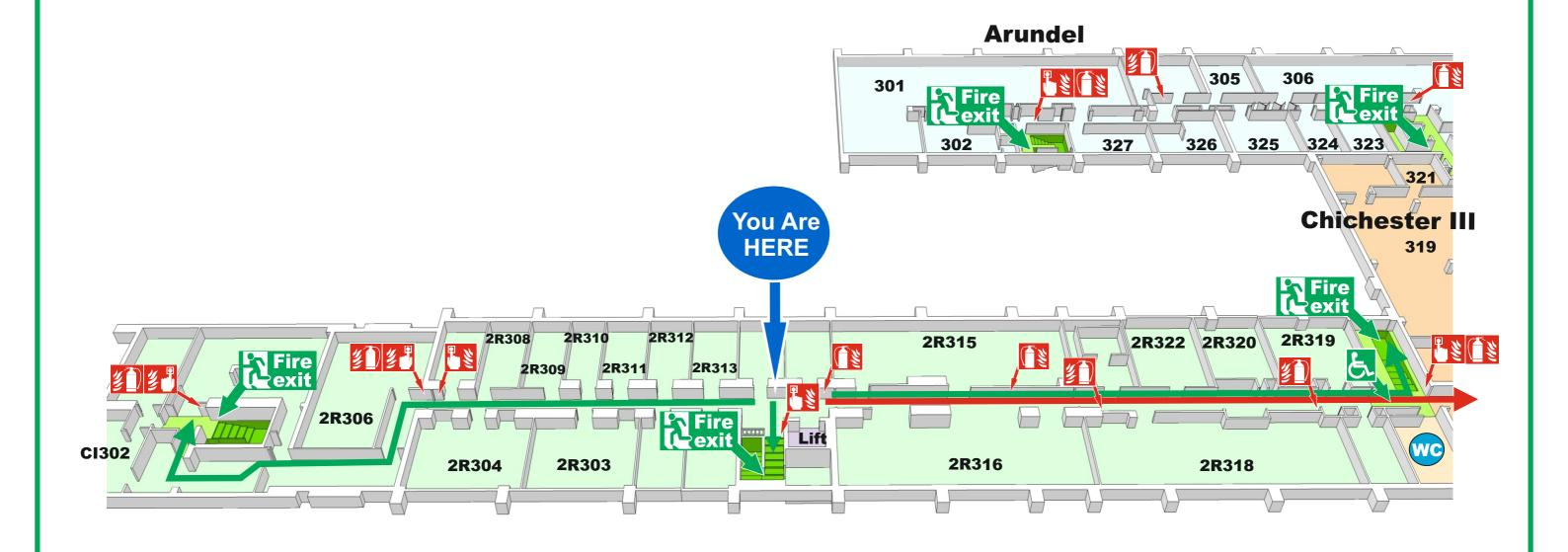




# Fire Evacuation Plan

### **Chichester II** Level 3





#### **Welcome to our Department**

Please take a moment to familiarise yourself with the exit routes and fire procedures should you need to evacuate quickly. If the alarm does sound, leave the building by the nearest exit.

5

Refuge

**Fire Call Point** 

**Fire Extinguisher** 

**Main Evacuation Routes** 



Toilets



**Disabled Toilets - located in Chichester III** 

**Evacuation Route for Disabled People** 

