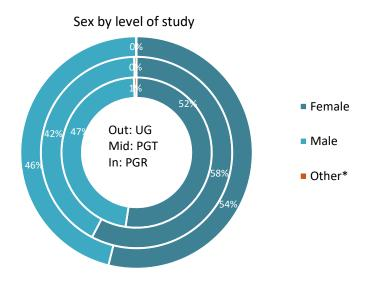
Student Equality Duty Report 2021/22

Data is the full person equivalent (FPE) of students as at 1 December each year. Data includes all registered students, but excludes students who are temporarily/permanantly withdrawn, inactive or resitting, IDS, visiting or whose mode of study is continuation.

Sex of students by level of study				
Level of study	Female	Male	Other*	Total
UG	7,606	6,493	10	14,109
PGT	1,848	1,341	13	3,202
PGR	448	403	5	856
Total	9,902	8,237	28	18,167

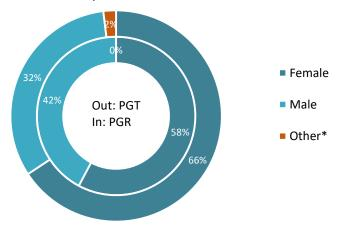
^{*}Other includes individuals who are neither male or female and those who did not disclose.



Sex of part-time students by level of study				
Level of study	Female	Male	Other*	Total
UG	<5			0
PGT	236	116	7	359
PGR	96	70	<5	166
Grand Total	332	186	7	525

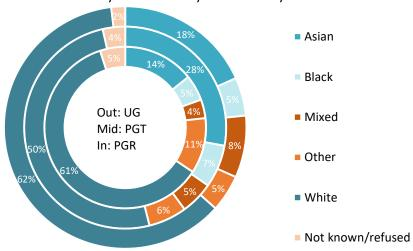
^{*}Other includes individuals who are neither male or female and those who did not disclose.





Ethnicity of students by level of study				
Ethnicity	UG	PGT	PGR	Total
Asian	2,585	893	122	3,600
Black	721	219	44	984
Mixed	1,166	169	32	1,367
Other	695	196	95	986
White	8,682	1,610	520	10,812
Not known/refused	260	115	43	418
Grand Total	14,109	3,202	856	18,167

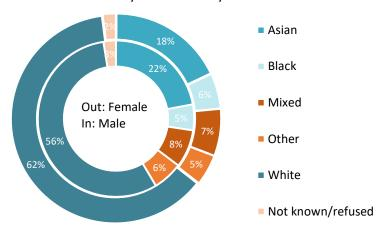




Ethnicity of students by sex					
Ethnicity	Female	Male	Other*	Total	
Asian	1,782	1,818		3,600	
Black	542	441	<5	983	
Mixed	722	645		1,367	
Other	475	511		986	
White	6,179	4,608	25	10,812	
Not known/refused	202	214	<5	416	
Grand Total	9,902	8,237	25	18,164	

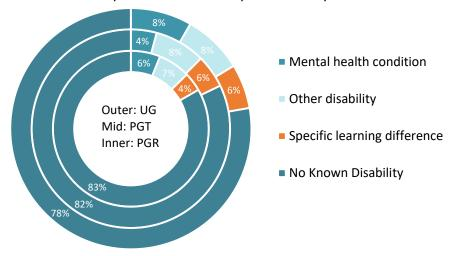
^{*}Other includes individuals who are neither male or female and those who did not disclose.

Ethnicity of students by sex



Disability status of students by level of study				
Disability	UG	PGT	PGR	Total
Mental health	1,160	36	196	1,392
Other disability	1,136	71	213	1,420
Specific learning	842	46	126	1,014
No Known Disability	10,971	703	2,667	14,341
Total	14,109	856	3,202	18,167

Disability status of students by level of study



Age of students by level of study					
Age	UG	PGT	PGR	Total	
≤17	23			23	
18-20	8,176		12	8,188	
21-24	5,356	96	1,563	7,015	
25-29	361	288	845	1,494	
≥30	189	467	778	1,434	
N/A	<5	5	<5	5	
Grand Total	14,105	856	3,198	18,159	

Age of students by level of study

